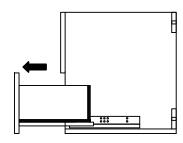
## **BAGNO ITALIA**

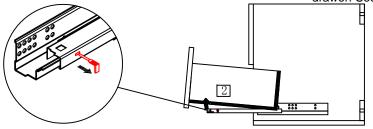
## DRAWER REMOVAL & INSTALLATION

## REMOVEL

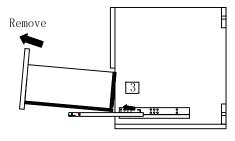
1.Full pull out the drawer.



2.Pull out the bottom of the rail plastic insert and unscrew screw on side of side rail under drawer. See Page 2

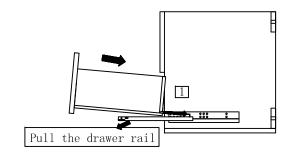


3. Finally pull out the drawer.

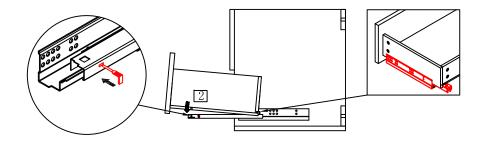


## INSTALLTION

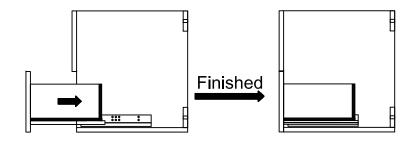
1.Pull the drawer rail, rail socket holes at the back of the drawer.




2. Plastic insert for drawer side hole. And put back screw as Page 2



3. Push the drawer.





**Underneath Drawer Image** 

